

22-23 Climate Survey for Campus-based Staff

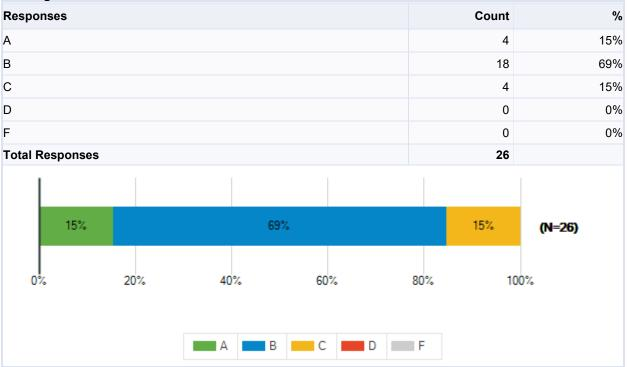
Survey Results

Briscoe Junior High

Lamar Consolidated ISD February 1 - 22, 2023



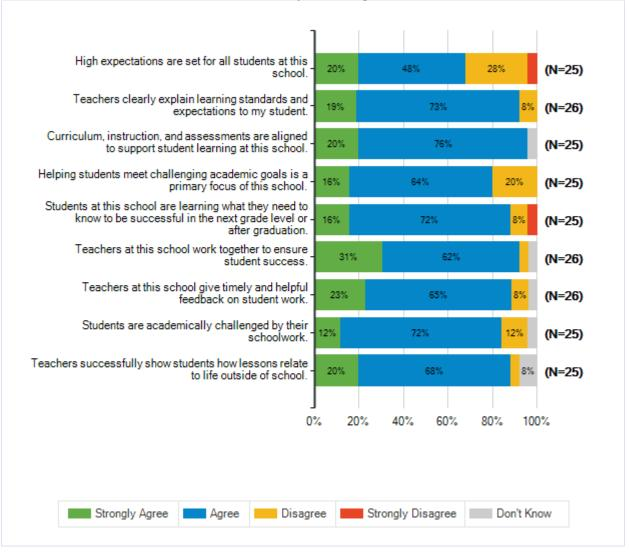
Students receive grades of A, B, C, D or F to report the quality of their work. What grade would you give the overall quality of the education at your school? On this scale, A represents outstanding, C is average and F is failing.



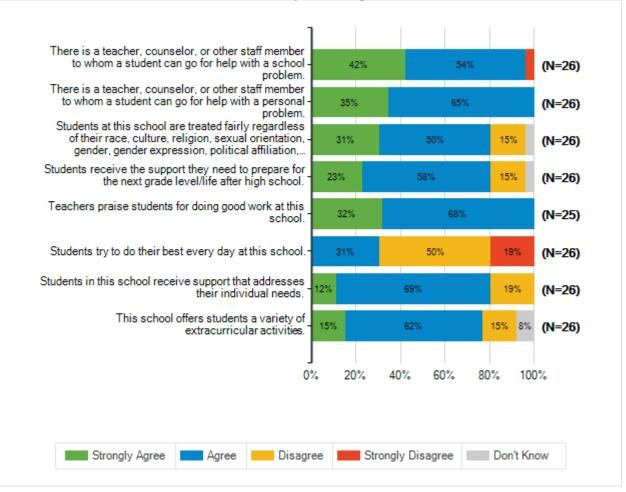
How strongly do you agree or disagree with each of the following statements?	

Below are statements about the quality of education your students receive at this school. As you respond, please think about your experiences this school year.

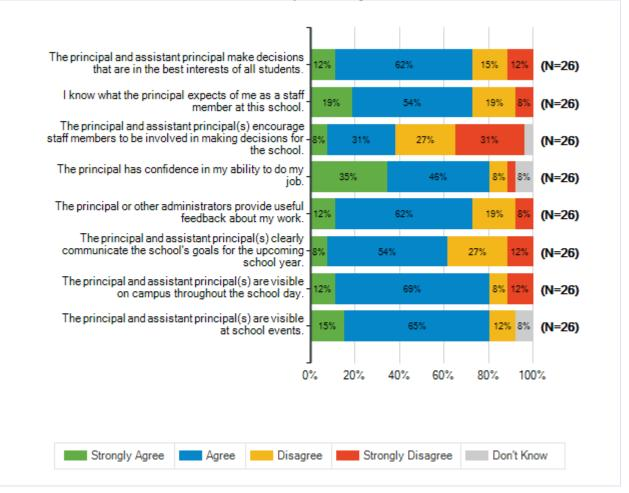
		Strongly Agree	Agree	Disagree	Strongly Disagree	Don't Know	Total Responses
	High expectations are set for	5	12	7	1	0	
(a)	High expectations are set for all students at this school.	20%	48%	28%	4%	0%	25
	Teachers clearly explain	5	19	2	0	0	
b)	learning standards and expectations to my student.	19%	73%	8%	0%	0%	26
	Curriculum, instruction, and	5	19	0	0	1	
(c)	ssessments are aligned to upport student learning at nis school.	20%	76%	0%	0%	4%	25
	Helping students meet	4	16	5	0	0	
(d)	challenging academic goals is a primary focus of this school.	16%	64%	20%	0%	0%	25
	Students at this school are learning what they need to	4	18	2	1	0	
(e)	know to be successful in the next grade level or after graduation.	16%	72%	8%	4%	0%	25
	Teachers at this school work	8	16	1	0	1	
(f)	together to ensure student success.	31%	62%	4%	0%	4%	26
	Teachers at this school give	6	17	2	0	1	
g)	timely and helpful feedback on student work.	23%	65%	8%	0%	4%	26
	Students are academically	3	18	3	0	1	
h)	challenged by their schoolwork.	12%	72%	12%	0%	4%	25
	Teachers successfully show	5	17	1	0	2	
(i)	students how lessons relate to life outside of school.	20%	68%	4%	0%	8%	25

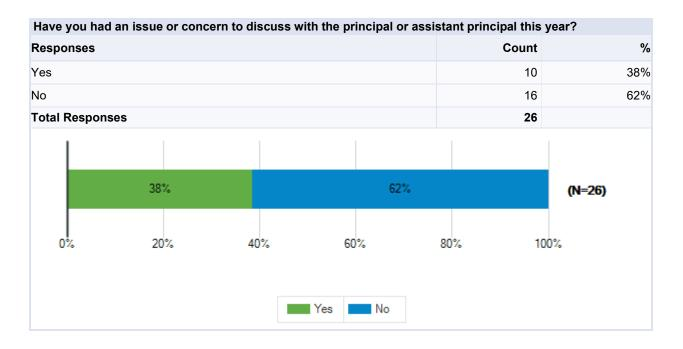


	low are statements about the ar experiences this school ye		tudents rece	eive at school.	As you respo	ond, please thi	ink about
		Strongly Agree	Agree	Disagree	Strongly Disagree	Don't Know	Total Responses
	There is a teacher, counselor, or other staff member to	11	14	0	1	0	
(a)	whom a student can go for help with a school problem.	42%	54%	0%	4%	0%	26
	There is a teacher, counselor, or other staff member to	9	17	0	0	0	
(b)	whom a student can go for help with a personal problem.	35%	65%	0%	0%	0%	26
	Students at this school are treated fairly regardless of their race, culture, religion,	8	13	4	0	1	
(c)	sexual orientation, gender, gender expression, political affiliation, physical appearance or ability.	31%	50%	15%	0%	4%	26
	Students receive the support they need to prepare for the next grade level/life after birth	6	15	4	0	1	
(d)	next grade level/life after high school.	23%	58%	15%	0%	4%	26
	Teachers praise students for	8	17	0	0	0	
(e)	doing good work at this school.	32%	68%	0%	0%	0%	25
	Students try to do their best	0	8	13	5	0	
(f)	every day at this school.	0%	31%	50%	19%	0%	26
	Students in this school	3	18	5	0	0	
(g)	receive support that addresses their individual needs.	12%	69%	19%	0%	0%	26
	This school offers students a	4	16	4	0	2	
(h)	variety of extracurricular activities.	15%	62%	15%	0%	8%	26



=×ŀ	periences this school year.						
		Strongly Agree	Agree	Disagree	Strongly Disagree	Don't Know	Total Responses
	The principal and assistant principal make decisions that are in the best interests of all	3	16	4	3	0	
(a)	are in the best interests of all students.	12%	62%	15%	12%	0%	26
	I know what the principal	5	14	5	2	0	
(b)	expects of me as a staff member at this school.	19%	54%	19%	8%	0%	26
	The principal and assistant principal(s) encourage staff members to be involved in making decisions for the school.	2	8	7	8	1	
(c)		8%	31%	27%	31%	4%	26
	The principal has confidence	9	12	2	1	2	
(d)	in my ability to do my job.	35%	46%	8%	4%	8%	26
	The principal or other	3	16	5	2	0	
(e)	administrators provide useful feedback about my work.	12%	62%	19%	8%	0%	26
	The principal and assistant principal(s) clearly	2	14	7	3	0	
(f)	communicate the school's goals for the upcoming school year.	8%	54%	27%	12%	0%	26
	The principal and assistant	3	18	2	3	0	
g)	principal(s) are visible on	12%	69%	8%	12%	0%	26
	The principal and assistant	4	17	3	0	2	
(h)	principal(s) are visible at school events.	15%	65%	12%	0%	8%	26



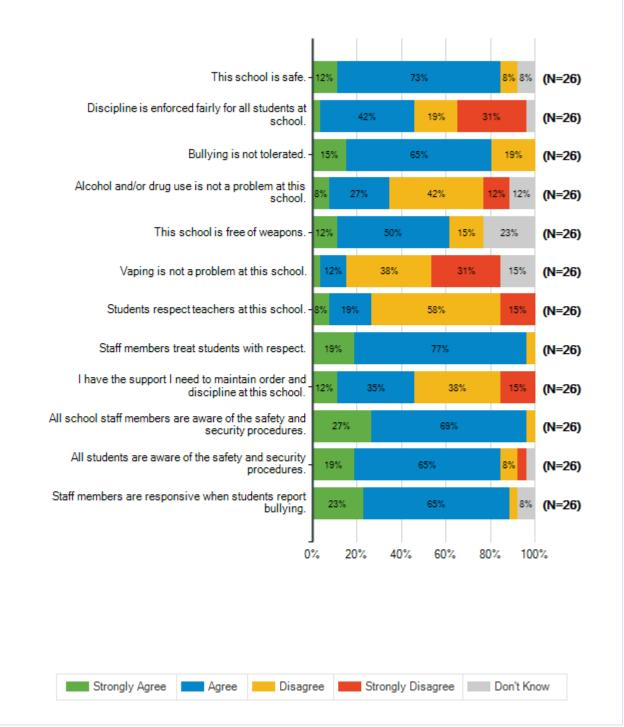


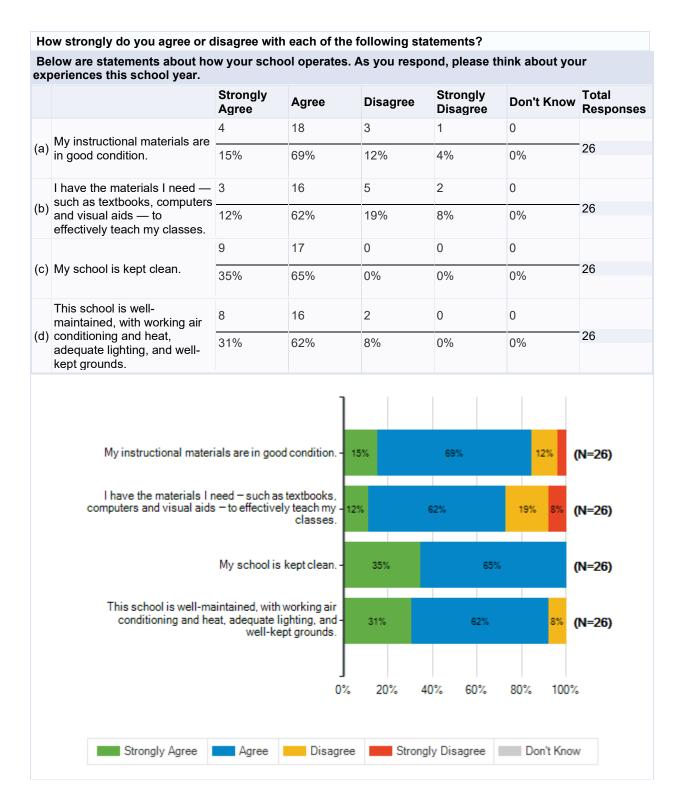
	bsp nen you have had an issue o	r concorn to	discuss wit		ministrator		
	ien you nave nau an issue o	Strongly Agree	Agree	Disagree	Strongly Disagree	Don't Know	Total Responses
		1	7	2	0	0	-
(a)	he or she was available to talk to you.	10%	70%	20%	0%	0%	10
	he or she was courteous	2	6	2	0	0	
b)	and listened to your concerns.	20%	60%	20%	0%	0%	10
	he or she responded to	2	5	3	0	0	
c)	your concerns in a professional manner.	20%	50%	30%	0%	0%	10
	he or she resolved your	0	3	5	1	1	
d)	concerns.	0%	30%	50%	10%	10%	10
	He of alle w		o tanc to you.		70%	2078	(1-10)
	he or she wa	as available to	o talk to you '	10%	70%	20%	(N=10)
	he or she was court	eous and liste	ened to your _ concerns.	20%	60%	20%	(N=10)
	he or she respon	ded to your co professio	oncerns in a _ onal manner	20%	50%	30%	(N=10)
	he or sh	e resolved yo	ur concerns	30%	50%	10% 10%	(N=10)
] 0%	6 20% 4	40% 60%	80% 100%	

		Strongly Agree	Agree	Disagree	Strongly Disagree	Don't Know	Total Response
	I regularly communicate with	7	19	0	0	0	
a)	parents about their child's academic achievements.	27%	73%	0%	0%	0%	26
	Parents support me when	1	21	3	0	0	
b)	addressing an academic problem with their child.	4%	84%	12%	0%	0%	25
	Parents support me when	1	17	7	0	1	
c)	addressing a behavior problem with their child.	4%	65%	27%	0%	4%	26
	Parent input about student	3	20	2	0	1	
d)	learning needs is respected and valued at this school.	12%	77%	8%	0%	4%	26
	Parent input is used to	3	12	4	0	7	
e)	improve instruction at this school.	12%	46%	15%	0%	27%	26
	l regularly communica child's	te with parent academic acl	s about their hievements.	27%	73%	(N=26)
F	Parents support me when address	ing an acade wit	mic problem h their child.		84%	12% (N=25)
	Parents support me when addre		vior problem h their child.	e	35%	27% (N=26)
	Parent input about student lea	arning needs i and valued at	is respected this school.	12%	77%	<mark>8%</mark> (N=26)
	Parent input is used to i	mprove instru	uction at this school.	12% 46	5% <mark>15</mark> %	27% (N=26)
			01	% 20%	40% 60%	80% 100%	

How strongly do you agree or disagree with each of the following statements? Below are statements related to safety and behavior. As you respond, please think about your experiences this school year.

this	s school year.						
		Strongly Agree	Agree	Disagree	Strongly Disagree	Don't Know	Total Responses
		3	19	2	0	2	
(a)	This school is safe.	12%	73%	8%	0%	8%	26
	Discipline is enforced fairly for	1	11	5	8	1	
(b)	all students at school.	4%	42%	19%	31%	4%	26
		4	17	5	0	0	
(c)	Bullying is not tolerated.	15%	65%	19%	0%	0%	26
	Alcohol and/or drug use is not	2	7	11	3	3	
(d)	Alcohol and/or drug use is not a problem at this school.	8%	27%	42%	12%	12%	26
	This school is free of	3	13	4	0	6	
(e)	weapons.	12%	50%	15%	0%	23%	26
	Vaping is not a problem at	1	3	10	8	4	
(f)	this school.	4%	12%	38%	31%	15%	26
	Students respect teachers at this school.	2	5	15	4	0	
(g)		8%	19%	58%	15%	0%	26
	Staff members treat students	5	20	1	0	0	
(h)	with respect.	19%	77%	4%	0%	0%	26
	I have the support I need to	3	9	10	4	0	
(i)	maintain order and discipline at this school.	12%	35%	38%	15%	0%	26
	All school staff members are	7	18	1	0	0	
(j)	aware of the safety and security procedures.	27%	69%	4%	0%	0%	26
	All students are aware of the	5	17	2	1	1	
(k)	safety and security procedures.	19%	65%	8%	4%	4%	26
	Staff members are	6	17	1	0	2	
(I)	responsive when students report bullying.	23%	65%	4%	0%	8%	26





		Strongly Agree	Agree	Disagree	Strongly Disagree	Don't Know	Total Responses
	Collaboration is encouraged	6	19	1	0	0	
a)	among teachers and staff at this school.	23%	73%	4%	0%	0%	26
	I feel respected and	3	13	3	6	1	
b)	supported by the principal and other administrators at this school.	12%	50%	12%	23%	4%	26
	I feel respected and	8	17	1	0	0	
c)	supported by other teachers at this school.	31%	65%	4%	0%	0%	26
		4	14	7	1	0	
d)	I enjoy working at this school.	15%	54%	27%	4%	0%	26
		at	this school.	23%	73%	,	N=26)
	I feel respected and supp	orted by the p	rincipal and	2% 50'	% 12%	23%	N=26)
	other adm	ninistrators at	this school.				N-20)
	I feel respected and suppo	orted by other	teachers at this school.	31%	65%	(N=26)
	l enj	oy working at	tthis school	15%	54%	27% (N=26)
] 0%	20% 4	0% 60%	80% 100%	

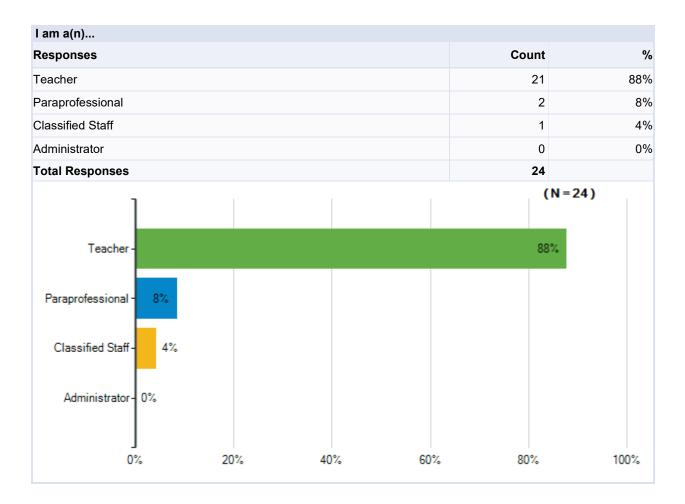
		Strongly Agree	Agree	Disagree	Strongly Disagree	Don't Know	Total Responses
	There is someone I can go to	8	17	1	0	0	
(a)	in my department/school to help me with a school problem.	31%	65%	4%	0%	0%	26
	There is someone I can go to	9	13	1	1	2	
b)	in my school/district to help me with a personal problem.	35%	50%	4%	4%	8%	26
	My principal/direct supervisor	4	10	7	5	0	
c)	interacts with me on a regular basis.	15%	38%	27%	19%	0%	26
	My principal/direct supervisor	2	16	5	3	0	
d)	My principal/direct supervisor is available when needed.	8%	62%	19%	12%	0%	26
		9	14	1	2	0	
e)	I ask for help when I need it.	35%	54%	4%	8%	0%	26
	There is someone I can go	ne with a scho	ol problem.	31% 35%	65% 50%		N=26) N=26)
	My principal/direct supervis		vith me on a gular basis.	15% 38%	6 27%	19% (N=26)
	My principal/direct sup	ervisor is ava	ilable when needed8	% 61	2%	19% 12% (N=26)
	l as	sk for help wh	en Ineedit	35%	54%	8% (N=26)
			0%	20% 4	0% 60%	80% 100%	

How strongly do you agree or disagree with each of the following statements?

		Strongly Agree	Agree	Disagree	Strongly Disagree	Don't Know	Total Responses
	LCISD offers quality	1	15	6	3	1	
a)	professional development opportunities.	4%	58%	23%	12%	4%	26
	I have been provided with professional development opportunities and/or training	1	19	3	2	1	
b)	to meet the current requirements and expectations of my job.	4%	73%	12%	8%	4%	26
		7	17	1	0	1	
c)	I feel prepared to meet the needs of my students.	27%	65%	4%	0%	4%	26
	I am provided resources to	2	19	3	1	1	
d)	meet the needs of my students.	8%	73%	12%	4%	4%	26
	LCISD offers quality	o	pportunities.	58%		23% 12% (N=26)
	I have been provided with opportunities and/or tr requirements ar	aining to mee	t the current -	;	73%	12% 8% (N=26)
	I feel prepared to meet	the needs of r	ny students	27%	65%		N=26)
	I am provided resource	s to meet the	needs of my students 8'	%	73%	12%	N=26)
			students.				
			0%	20% 4	40% <u>6</u> 0%	80% 100%	•

		Strongly	Agree	Disagree	Strongly	Don't Know	Total
		Agree 5	16	2	Disagree	2	Responses
a)	All students have equitable access and opportunity to		-		-		26
. ,	succeed.	19%	62%	8%	4%	8%	
	The district distributes	3	8	5	3	7	
b)	resources equitably to all schools in the district.	12%	31%	19%	12%	27%	26
	The district equitably represents students and	4	15	4	1	2	
c)	families of diverse backgrounds.	15%	58%	15%	4%	8%	26
	The district treats students	4	14	3	1	4	
d)	equitably.	15%	54%	12%	4%	15%	26
	Curriculum materials are culturally diverse.	3	13	4	1	5	
e)		12%	50%	15%	4%	19%	26
	All students have equitable The district distribute	s resources ed	succeed.	19% 2% 31%	62% 19% 12%		N=26) N=26)
	The district equitab familie		students and	15%	58%	15% 8% (N=26)
	The distric	t treats studen	its equitably	15%	54%	12% 15% (N=26)
	Curriculum mate	rials are cultu	rally diverse 1	2% 50	% 15	<mark>%</mark> 19% (N=26)
			0%	20% 4	10% 60%	80% 100%	

		Strongly Agree	Agree	Disagree	Strongly Disagree	Don't Know	Total Responses
	School leaders and staff at	7	16	0	1	2	
(a)	my student's school are welcoming to families of all cultures.	27%	62%	0%	4%	8%	26
	School leaders and staff at	6	16	0	1	3	
(b)	my student's school are welcoming to families of all economic backgrounds.	23%	62%	0%	4%	12%	26
	School leaders and staff at	7	17	0	1	1	
(c)	my student's school are welcoming to families of all races/ethnicities.	27%	65%	0%	4%	4%	26
	School leaders and staff at	7	17	0	1	1	
(d)	my student's school are welcoming to families of all religions.	27%	65%	0%	4%	4%	26
	School leaders and staff at my student's school are) welcoming to families who speak languages other than English.	8	16	0	1	1	
(e)		31%	62%	0%	4%	4%	26
	School leaders and staff welcoming	at my student's to families of	s school are all cultures.	27%	62%	8% (N=26)
	School leaders and staff welcoming to families of a	at my student's Il economic ba	s school are ackgrounds.	23%	62%	12%	N=26)
	School leaders and staff welcoming to famil			27%	65%		N=26)
	School leaders and staff		s school are	27%	65%		N=26)
	School leaders and staff welcoming to families who sp			31%	62%	(N=26)
] 0%	5 20% 4	40% 60%	80% 100%	

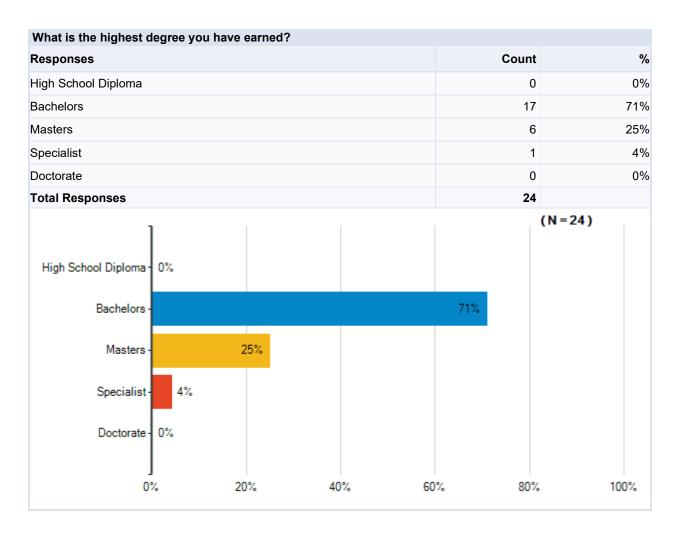


What grade level(s) do you	teach?				
Responses				Count	%
Pre-Kindergarten				0	0%
Kindergarten				0	0%
Grade 1				0	0%
Grade 2				0	0%
Grade 3				0	0%
Grade 4				0	0%
Grade 5				0	0%
Grade 6				1	5%
Grade 7				15	79%
Grade 8				16	84%
Grade 9				0	0%
Grade 10				0	0%
Grade 11				0	0%
Grade 12				0	0%
Total Unique Responses				19	
Total Responses				32	
Pre-Kindergarten - 0% Kindergarten - 0% Grade 1 - 0% Grade 2 - 0% Grade 3 - 0% Grade 4 - 0% Grade 5 - 0% Grade 5 - 0% Grade 6 - 5% Grade 7 - Grade 8 - Grade 9 - 0% Grade 10 - 0%				(N = 1 79% 84%	9)
Grade 11 - 0% Grade 12 - 0% 0%	20%	40%	60%	80%	100%

Note: Multiple answers per participant possible. Percentages added may exceed 100 since a participant may select more than one answer for this question.

Responses			Count	9
anguage Arts			3	199
Mathematics			2	139
Science			2	139
Social Studies			2	139
Foreign Languages			1	69
Art, Music, Other Performing Arts			2	139
Special Education			6	389
English Language Learners			0	00
Physical Education			0	0%
Career/Vocational			0	0%
Not Applicable			1	6%
Other (Please specify)			0	09
Total Unique Responses			16	
Total Responses			19	
	1		(N=16	i)
Language Arts - Mathematics - Science - Social Studies - Foreign Languages - Art, Music, Other Performing Arts - Special Education - English Language Learners - Physical Education - Career/Vocational - 0 Not Applicable - Other (Please specify) - 0	19% 13% 13% 6% 13% 38	%		

Note: Multiple answers per participant possible. Percentages added may exceed 100 since a participant may select more than one answer for this question.



Responses I do 2 years I to 2 years I	Count	0/
1 to 2 years 3 to 5 years 6 to 10 years More than 10 years Total Responses Less than 1 year- 4% 1 to 2 years- 3 to 5 years- 6 to 10 years- 30%	Count	%
3 to 5 years 6 to 10 years More than 10 years Total Responses Less than 1 year 1 to 2 years 3 to 5 years 6 to 10 years 30%	1	4%
6 to 10 years More than 10 years Total Responses Less than 1 year- 1 to 2 years- 3 to 5 years- 6 to 10 years- 30%	3	13%
More than 10 years Total Responses Less than 1 year 1 to 2 years 3 to 5 years 6 to 10 years 30%	4	17%
Total Responses	7	30%
Less than 1 year 4% 1 to 2 years 13% 3 to 5 years 17% 6 to 10 years 30%	8	35%
1 to 2 years - 13% 3 to 5 years - 17% 6 to 10 years - 30%	23	

Which of the following best descr	ibes your rac	e/ethnicit	y?				
Responses					Count		%
Asian					1		5%
Native Hawaiian or Pacific Islander					0		0%
Black or African American					2		9%
Multi-Racial					0		0%
Hispanic or Latino					3		14%
White					16		73%
American Indian and Alaska Native					0		0%
Total Responses					22		
Asian - Native Hawaiian or Pacific Islander - Black or African American - Multi-Racial - Hispanic or Latino - White - American Indian and Alaska Native -	9% 0% 14%				73%		
03	% 2	0%	40%	60%	80	% 1	100%